WORKHORSE

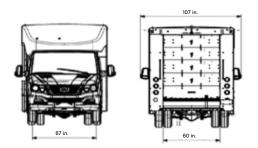
750

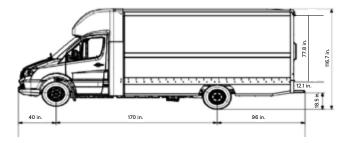
Vehicle Specifications and Technical Data

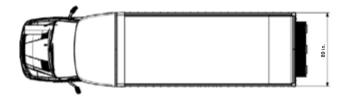


Purpose-Built, Fully Electric Class 4 Step Van

Next-generation power and comfort with range to cover the vast majority of urban delivery applications.







| Vehicle Class | 4 | Cargo Box: | |
|--------------------------|-------------|--------------------|--------------------------|
| GVWR | 14,330 lbs. | Volume | 750 ft. ³ |
| Curb Weight | 9,300 lbs. | Length (Interior) | 15 ft. 4 in. |
| Payload | 5,000 lbs. | Width | 89 in. |
| Axle Load Rating - Front | 4,409 lbs. | Height | 88 in. |
| Axle Load Rating - Rear | 9,920 lbs. | Rear Door | |
| | | Opening Height | 77.8 in. |
| Battery: | | Rear Door | |
| kWh | 118 | Opening Width | 60 in. |
| Voltage | 576 | | |
| Chemistry | LFP | Efficiency: | |
| Range (UDDS-HD)* | 150 Miles | MPGe | 44 |
| | | kWh/Mile | 0.77 |
| Dimensions: | | Miles/kWh | 1.3 |
| Width | 89 in. | | |
| Length | 306 in. | Charging: | |
| Height | 116.7 in. | Level 2 J1772 | 11 kW/~11 hrs |
| Wheelbase | 170 in. | Level 3 CCS1 | 61 kW/3-4 hrs |
| Front Track | 67 in. | ECU Communications | CAN Bus/J1939 |
| Rear Track | 60 in. | | |
| Turning Radius** | 26.6 ft. | HVAC | Heat, Defrost, A/C |
| Front Overhang | 43 in. | Motor | Direct-Drive |
| Rear Overhang | 93 in. | | Permanent Magnet |
| Approach Angle | 23° | Power | 94 hp (70 kW) |
| Breakover Angle | 16° | Peak | 201 hp (150 kW) |
| Departure Angle | 12.1° | Torque | 251 lb-ft/Peak 885 lb-ft |
| Ground Clearance | 8 in. | Top Speed (mph) | 68 |
| Step In Height | 15 in. | Tires #/Size | 6/215/75R 17.5 |
| Rear Step Height | 18.5 in. | Frame | Steel |
| Rear Bumper to Box | 12.1 in. | Seating | 2 |
| | | Braking System | Front Disc/Rear Drum |
| | | | ABS with Regenerative |
| | | | Braking |
| | | Certification | MY 2022: FMVSS, ZEV |

*While Workhorse trucks work hard and go a long way, driver habits, inclement weather, and other factors can limit range. Your results may vary.

**Curb-to-curb

Disclosure: No express or implied representations, warranties, or guarantees of any kind are given to the accuracy, completeness, or correctness of the information contained in this communication. This communication does not ensure the availability of any Workhorse products. Workhorse reserves the right to modify product specifications, pricing, and equipment at any time.